

Trail Tools and Mechanized Trail Equipment

Trail Tools and Mechanized Trail Equipment

Session Objectives:

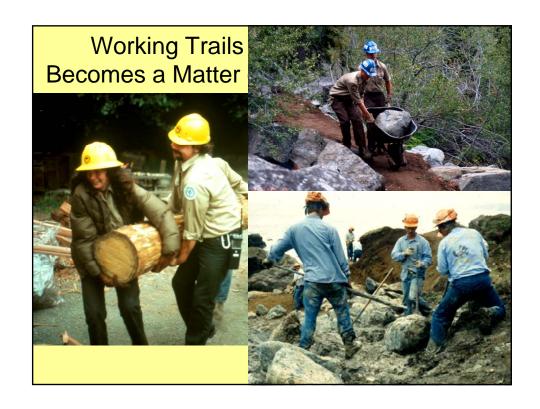
- To Identify and Understand Uses for Common Hand, Gas Powered and Mechanized Trail Tools
- Introduction to Specialized Tools Use for Trail Work or Tools Adapted from Other Trades for Trail Work

Trail Work Requires:

Moving &
Building With
Large
Materials
& Objects

Often In Remote Locations





Trail Hand Tools


Most Trail Construction and Maintenance Hand Tools are Typical Fire and Construction Tools

Trail Hand Tools:

- Clearing and Brush Removal
- Grubbing and Excavation
- Compaction and Finishing
- Trail Structure Construction



- Pulaski
- Pick Mattock
- Axe Mattock
- Pick
- McLeod
- Hazel Hoe
- Shovels
- Digging Bar



Compaction and Finishing


- McLeod
- Tamper
- Rake
- Shovel
- Wheel Barrow





Trail Gas Power Tools

- Chain Saws
- Brush Cutters
- Drills
- Rock Drills
- Toters
- Vibraplates




















- Dozers
- Excavators
- •Material Haulers




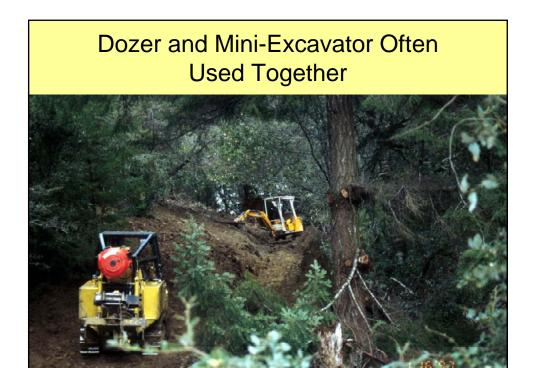








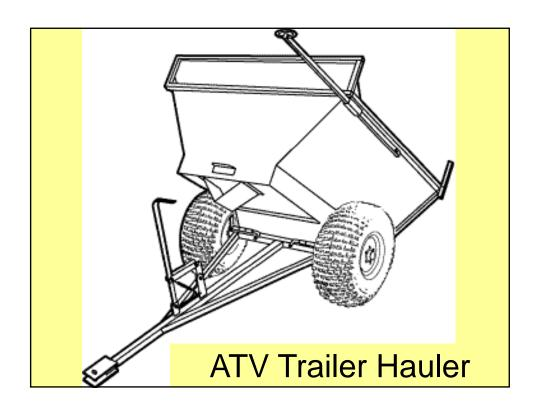




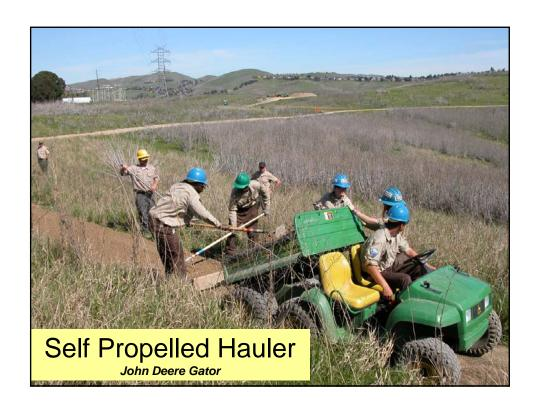
















Specialized Trail Tools

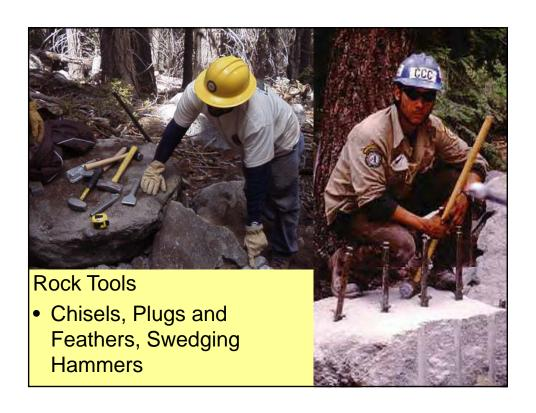
- Rigging
- Rock Work
- Hauling
- Spike Camps




Rigging

Climbing Ladders
 Assist in Setting
 Rigging for High
 Lead Applications









Human Powered Material Hauling

 Carts, Litters and Wheel Barrows



Horse Packing

 Wilderness Essential for Material, Supplies, Tools and Logistical Support



Spike Camps are Tools that Provide Support in Areas where it is Not Feasible to Hike In and Out Each Day



Session Summary

- Trail Tools Come in Many Forms, From Specialized Trail Project Tools to Adapted Tools from Other Trades or Wildland Fire Fighting
- Many Small Sized Mechanized Equipment has been Developed or Adapted for Trail Construction
- Many Trail Tools Mitigate Potential Worker Injury

Session Summary

- Locations Require Tools and Equipment Support for Logistics and Transport of Materials
- The Keen Trail Worker will Always be Looking to Adapt "Front Country" Tools for Use in Remote Trail Work Locations

Hand Tool Exercise

In your power point notes there is a picture of a specialized trail tool. Take a few minutes and write next to each tool:

- Tool Name
- Tool Purpose
- How is Tool Used
- Safety Considerations for Tool Use



